## Pancake DC Servo Motor - AXEM Series

### **Overview**

### **Description**

The AXEM motor, with more than 2 million units produced, is one of the most widespread servo motors in the world. With its disk rotor, composed solely of copper and insulator the Axem motor achieves high dynamics and excellent regulation of motion at low speed, as well as silent and vibration-free functioning. It is robust, efficient, and low maintenance.

### **Advantages**

- Very low speed modulation
- · Exceptional regulation at low speed
- High dynamic characteristics low rotor inertia
- · Silent and vibration-free functioning
- Maintenance free
- Disk rotor
- Protection: IP44

IP20 for ventilated models

• Class F insulation

#### **Applications**

- Factory Automation
- Life Science Diagnostic



#### Technical Characteristics - Overview

Nominal torque	0.1419.2 Nm
Nominal current	6.444 A
Nominal voltage	14178 V
Nominal speed	3000, 4800 min <sup>-1</sup>
Inertia	297400 kgmm²



# **Technical Data**

Motor	Nominal torque [Nm]	Nominal current [A]	Nominal voltage [V]	Nominal speed [min <sup>-1</sup> ]	Inertia [kgmm²]
F9M4R	0.14	6.4	22	4800	35
F9M2	0.282	11	14	3000	29
F9M4	0.346	6.7	26	3000	35
F9M4H	0.537	6.5	35	3000	34
F12M4R	0.42	8	37	4800	150
F12M2	0.61	11.7	24	3000	105
F12M4	0.77	7.7	43	3000	150
F12M4H	1.1	7.2	61	3000	160
MC13S	1.2	7.6	64	3000	235
MC17H	1.8	6.9	102	3000	790
MC17B	1.2	24	23.5	3200	790
MC19P	3.2	14.5	83	3000	1000
MC19P <sup>(1)</sup>	5.1	22.2	87	3000	1000
MC19S	3.2	7.3	165	3000	1000
MC19S <sup>(1)</sup>	5.1	11.1	171	3000	1000
MC19B	2.8	46	23.5	3000	1000
MC23S	6.1	13	170	3000	2300
MC23S <sup>(1)</sup>	10.5	21.8	178	3000	2300
MC24P	7.3	18.9	136	3000	3200
MC24P <sup>(1)</sup>	14.3	36	142	3000	3200
MC27P	14.3	33	152	3000	7400
MC27P <sup>(1)</sup>	19.2	44	154	3000	7400

 $<sup>^{\</sup>mbox{\scriptsize (1)}}$  Cooling by external fan 10 l/s

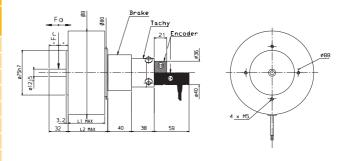
Encoder							
Туре	Associated motor	Pulse	e/rev.	Inertia	Weight		
1900	Accordated motor	standard	option	[kgmm²]	[kg]		
C2	F	500 250	1000	0.1	0.035		
C4	F	500	1000 2500	2.3	0.2		
С6В	МС	500	1000 2500 5000	3	0.45		

Tachy							
Туре	Associated motor	EMF [V/1000 min <sup>-1</sup> ]					
F9T	F9	3					
FC12T	F12 / MC	6					
TBN 206	F9 / F12	6					
TBN 420	MC	20					

Brake (24 VDC ± 10%)							
	Holding	torque	Inertia	Weight [kg]			
Associated motor	Magnet brake [Nm]	Spring brake [Nm]	[kgmm²]				
F9 - F12	-	1.5	10	0.47			
MC13	2	-	23	0.3			
MC17 / MC19	5	-	65	0.6			
MC23 / MC24	12	-	214	1.1			
MC27	20	-	570	1.9			
MC17	-	4	25	1.4			
MC19	-	8	70	1.9			
MC23 / 24 / 27	-	16	135	2.8			

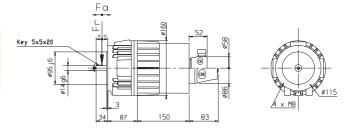
## **Dimensions**

F9 - F12 dimensions								
Motor	L1 [mm]	L2 [mm]	Weight [kg]	Fr <sup>(1)</sup> [daN]	Fa <sup>(1)</sup> [daN]			
F9M4R	34	46.5	1.1	14	2.5			
F9M2	52.5	65	2.3	14	2.5			
F9M4	52.5	65	2.3	14	2.5			
F9M4H	64	76.5	2.8	14	2.5			
F12M4R	37.5	51	2.9	14	2.5			
F12M2	61.5	71.5	3.85	14	2.5			
F12M4	61.5	71.5	3.85	14	2.5			
F12M4H	74	84	5	14	2.5			



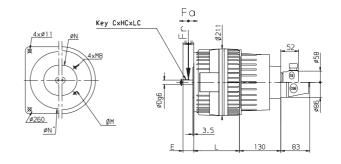
F9: ØB = Ø110 F12: ØB = Ø140

MC13 dimensions						
Motor	Weight [kg]	Fr <sup>(1)</sup> [daN]	Fa <sup>⑴</sup> [daN]			
MC13	4	35	13			



MC17 - MC19 dimensions								
Motor						Weight		
Motor	[mm]	[mm]	[mm]	[mm]	[mm]	[kg]	[daN]	[daN]
MC17	115	95	180	34	163	6.5	60	35
MC19	165	130	130	50	163	9.7	60	35

MC17: C x HC x LC = 5 x 5 x 20 MC19: C x HC x LC = 8 x 7 x 32



MC23 - MC24 - MC27 dimensions							
Motor	L [mm]	B [mm]	Weight [kg]	Fr <sup>(1)</sup> [daN]	Fa <sup>(1)</sup> [daN]		
MC23	173	278	17	75	40		
MC24	185	278	23	80	45		
MC27	198	316	35	90	50		

Dimensions including brake, tachy and encoder

(1) Fr and Fa not cumulative

